Alinteri J. of Agr. Sci. (2021) 36(1): 665-673 e-ISSN: 2587-2249 info@alinteridergisi.com



http://dergipark.gov.tr/alinterizbd http://www.alinteridergisi.com/ DOI:10.47059/alinteri/V36I1/AJAS21094

RESEARCH ARTICLE

Simulation and Comparison of Voltage and Current Characteristics of Novel Finfet by Varying its Oxide Thickness with Single Gate Mosfet for Improved Conductivity

T. Kiran Kumar Reddy¹ • A. Deepak^{2*}

¹Research Scholar, Department of Electronics and Communication Engineering, Saveetha School of Engineering, Saveetha Institute of Medical and Technical Sciences, Saveetha University, Chennai, Tamil Nadu, India. E-mail: kirankumarreddy1256@gmail.com

^{2*}Project Guide. Department of Electronics and Communication Engineering (NEMS), Saveetha School of Engineering, Saveetha Institute of Medical and Technical Sciences, Saveetha University, Chennai, Tamil Nadu, India. E-mail: deepakarun@saveetha.com

ARTICLE INFO ABSTRACT Aim: The current and voltage characteristics of FinFET and single gate MOSFET are simulated Article History: by varying their oxide thickness ranging from 2 nm to 20 nm. Materials and Methods: The Received: 12.04.2021

Accepted: 17.05.2021 Available Online: 28.06.2021

Keywords: Conductance FINFET Single Gate MOSFET Novel MOSFET Nanotechnology

electrical conductance of FINFET (n= 320) was compared with MOSFET (n=320) by varying oxide thickness ranging from 2 nm to 20 nm in the NANO HUB tool simulation environment. Results: FINFET has significantly higher conductance (2.66*10⁻⁴ mho P<0.05) than single gate MOSFET (1.64*10⁻⁴ mho). The optimal thickness for maximum conductivity was 2nm for FINFET, and 2 nm for MOSFET. Conclusion: Within the limits of this study, FINFET with oxide thickness of 2 nm offers the best conductivity.

Please cite this paper as follows:

Kiran Kumar Reddy, T. and Deepak, A. (2021). Simulation and Comparison of Voltage and Current Characteristics of Novel Finfet by Varying its Oxide Thickness with Single Gate Mosfet for Improved Conductivity. Alinteri Journal of Agriculture Sciences, 36(1): 665-673. doi: 10.47059/alinteri/V36I1/AJAS21094

Introduction

Current and voltage characteristics of FinFET and single gate MOSFET are being explored through simulation by varying the oxide thickness of the device. Reducing the size of Bulk CMOS technology has become extremely difficult due to large short channel effects (Frank et al. 1992). FinFET have been viewed as the adaptable CMOS technology because of their resistance towards the short channel effect (SCE), better current drive and practically ideal subthreshold slope [(Taur 2001)]. M. Masahara and D. Fried explained that the IV characteristics of FinFET can be used to determine the current and voltage characteristics of the triple gate FinFET structure in the future and it can also be used for the fabrication of highly efficient FinFET which can be used as an amplifier as well as a switch. (Masahara et al. 2005), (Fried et al., n.d.).

Several research articles were published on FinFET in the past 5 years. 95 research articles were published in IEEE explore and 413 research articles were published in science direct. In recent times FinFETs were explored mostly as they were seen as the transistors with full potential for ultra-scaled CMOS integrated circuits (Huang et al., n.d.). Most of the research deals with the technical features of FinFET and short channel performance, there are hardly any studies that deals with the analysis of physical features and mobility of electrons in the channel (Yu et al., n.d.), (Rudenko et al. 2005), (Kavalieros et al., n.d.). Kavalieros et al explained about dielectric capacitance and mobility of carriers in the channel which are the important features of FinFETs. Even though there wasn't any proper recognition for dielectric capacitance of FinFETs, it can entirely influence several device variables. Split C-V measurements were used to analyse mobility and capacitance of narrow fin devices along with wide fin devices, which helps in understanding the behaviour of FinFETs better. (Lindert et al., n.d.), (Chaudhuri, Mishra, and Jha 2012), (Ren et al. 2002).

Previously our team has a rich experience in working on various research projects across multiple disciplines (Sathish and Karthick 2020; Varghese, Ramesh, and Veeraiyan 2019; S. R. Samuel, Acharya, and Rao 2020; Venu, Raju, and Subramani 2019; M. S. Samuel et al. 2019; Venu, Subramani, and Raju 2019; Mehta et al. 2019; Sharma et al. 2019; Malli Sureshbabu et al. 2019; Krishnaswamy et al. 2020; Muthukrishnan et al. 2020; Gheena and Ezhilarasan 2019; Vignesh et al. 2019; Ke et al. 2019; Vijayakumar Jain et al. 2019; Jose, Ajitha, and Subbaiyan 2020). Now the growing trend in this area motivated us to pursue this project.

Since shrinking of the devices are increasing, the issues with the planar or bulk Si-CMOS technology are also increasing. Several short channel impacts like increased leakage current, gate induced drain leakage (GIDL), sub threshold S/D spillage, gate direct tunnelling leakage, drain induced barrier lowering (DIBL), and hot carrier effects are degrading the usage of bulk Si-CMOS technology in the industry. These exclusive characteristics and current and voltage properties of FinFET inspired us to perform a few simulations based research with respect to FinFET by differing some of the parameters of this device. Oxide thickness of the device plays a significant role in the current and voltage properties of FinFET. The main aim of the study is to replace single gate MOSFET with FinFET because of its better performance for the same amount of energy provided (Mishra and Jha 2010), (Leonelli et al. 2011), (Meindl 1995), (Hu et al. 2000).

Materials and Methods

In this research work there are two groups. One group refers to FinFET and the other group refers to single gate MOSFET. The pre-test analysis was done using clinicalc.com by keeping g-power at 80%, threshold at 0.05%, confidence interval at 95% (Patcharasardtra and Pengchan 2016), (Saha et al. 2020). For each group the sample size is 320. The total sample size of the research work is 640.

In sample preparation for group 1, current and voltage characteristics of FINFET are analysed by varying oxide thickness ranging from 2nm to 20nm using the Nano Hub tool. In order to simulate FinFET first open Nano Hub in any one of the available search engines. Select resources in the NanoHub home page and select tools. Select FinFET in tags and select MugFET in the next box and then launch the tool. After launching the tool, go to the structure and change the oxide thickness of two fins. For each change in oxide thickness with an interval of 1nm select on simulate to get results for the respective values.

In sample preparation for group 2, current and voltage characteristics of single gate MOSFET were analysed by varying oxide thickness ranging from 2nm to 20nm using the NanoHub tool. In order to simulate the single gate MOSFET, first open Nano Hub in any one of the available search engines. Select resources in the NanoHub home page and select tools. Select MOSFET in tags and select on MOSFET in the next box and then launch the tool. After launching the tool, go to structural properties and change the oxide thickness of single gate MOSFET. For every change in oxide thickness with an interval of 1nm and select on simulate to get results for the respective values.

Nano Hub is an open-source software tool. It is a science and engineering gateway comprising several resources that are useful for educational and research purposes. Nano Hub consists of predefined simulation tools for nanotechnology that are used to perform simulations instead of doing experiments physically. Since it is a software tool the results are precise and accurate. The testing procedure measures the current and voltage characteristics of FinFET and single gate MOSFET. Keep the gate voltage as constant (0.6v) and note down drain current. Similarly simulate for remaining values and note down drain current by keeping gate voltage as constant (0.6v) and tabulate them. Conductance of FinFET and single gate MOSFET is obtained by dividing the respective drain current with gate voltage (0.6v).

The statistical software used in this research work are origin and SPSS. Origin is used to plot graphs for given values and compare the variables and SPSS is used to calculate the mean, standard deviation and significance difference of the results obtained through simulation. In this research work oxide thickness and gate voltage are the independent variables since they are inputs and remain constant even after changing other parameters, whereas the drain current and conductance are dependent variables because they depend on the inputs and vary for every change in the input. The analysis of the research work is done using Independent T-Test, which is used to compare conductance and drain current of FinFET and single gate MOSFET. Oxide thickness is the independent variable and conductance and drain current are the dependent variables.

Results

Current and voltage characteristics of FINFET and single gate MOSFET for oxide thickness(2nm-19nm) are shown in (Fig 1) and (Fig 3) respectively. For every change in the oxide thickness of the device, drain current is tabulated by keeping gate voltage as 0.6v as shown in (Table 1). (Fig 2) shows the graphical representation of conductivity of FinFET which appears to be gradually decreasing as the oxide thickness of the device increases along with drain current. Table 1 shows that the conductivity of FinFET appears to be maximum when the oxide thickness was 2nm which is $2.66*10^{-4}$ mho. Conductivity appears to be gradually decreasing and it reaches to $1.48*10^{-4}$ mho when the oxide thickness is 19nm which appears to be lower. (Table 2) shows that the conductivity of single gate MOSFET appears to be maximum when the oxide thickness was 2nm which is $1.64*10^{-4}$ mho.

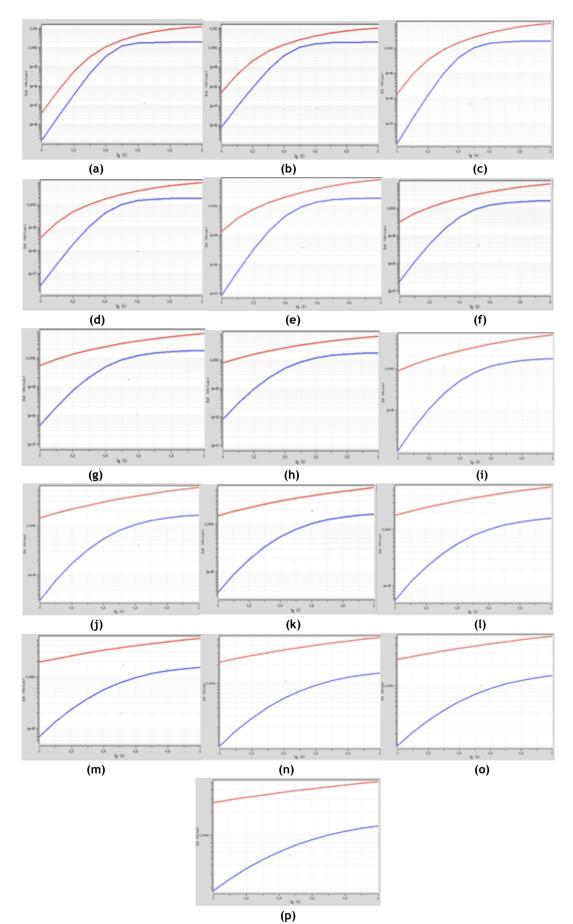


Fig. 1. Simulated IV characteristics of FinFET for an oxide thickness of two gates (a) 2 nm (b) 5nm (c) 6 nm (d) 7 nm (e) 8 nm (f) 9 nm (g) 10 nm (h) 11 nm (i) 12 nm (j) 13 nm (k) 14 nm (l) 15 nm (m) 16 nm (n) 17 nm (o) 18 nm (p) 19 nm. The red line represents the IV curve with a drain voltage of 1v and the blue line represents IV curve with a drain voltage of 0.05v.

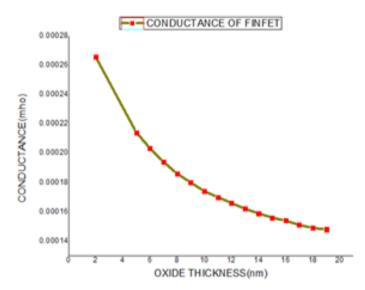
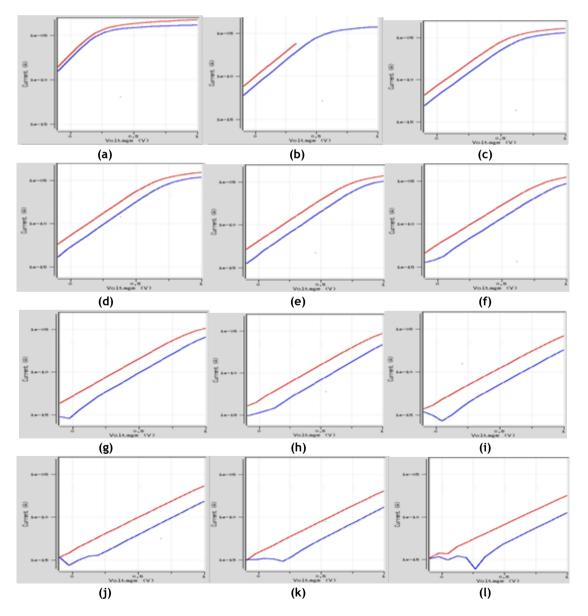


Fig. 2. Graphical representation of the conductivity of FinFET. Conductance of FINFIT appears to be inversely proportional to the thickness of the oxide layer.



668

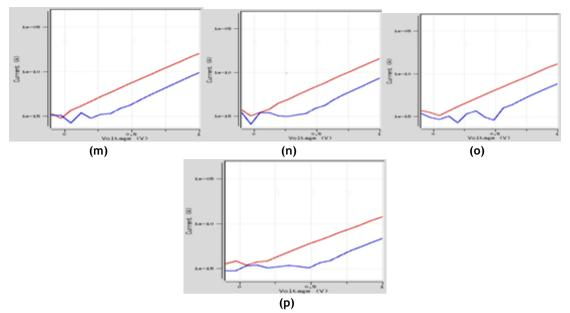


Fig. 3. Simulated IV characteristics of Single gate MOSFET for oxide thickness of (a) 2 nm (b) 5 nm (c) 6 nm (d) 7 nm (e) 8 nm (f) 9 nm (g) 10 nm (h) 11 nm (i) 12 nm (j) 13 nm (k) 14 nm (l) 15 nm (m) 16 nm (n) 17 nm (o) 18 nm (p) 19 nm. The red line represents the IV curve with a drain voltage of 1V and the blue line represents IV curve with a drain voltage of 0.05 V.

Oxide	Current (amp)*10 ⁻	Conductance (mho)*10 ⁻
thickness	4	4
(nanometer)		
2	1.60	2.66
5	1.29	2.14
6	1.22	2.03
7	1.17	1.94
8	1.12	1.869
9	1.08	1.80
10	1.05	1.75
11	1.02	1.70
12	0.99	1.66
13	0.97	1.62
14	0.96	1.59
15	0.94	1.56
16	0.92	1.54
17	0.91	1.51
18	0.89	1.49
19	0.88	1.48

 Table 1. Drain current and conductance values for FINFET.

 Table 2. Drain current and conductance values for single gate

 MOSFET

Oxide thickness (nanometer)	Current(amp)	Conductance(mho)
2	1.04e-04	1.64e-4
5	1.59e-05	2.51e-5
6	4.41e-06	6.96e-6
7	6.47e-07	1.02e-6
8	7.34e-08	1.15e-7
9	9.02e-09	1.42e-8
10	1.30e-09	2.06e-9
11	2.23e-10	3.52e-10
12	4.44e-11	7.02e-11
13	1.01e-11	1.60e-11
14	2.62e-12	4.15e-12
15	7.54e-13	1.19e-12
16	2.50e-13	3.95e-13
17	7.53e-14	1.19e-13
18	2.48e-14	3.92e-14
19	7.94e-15	1.25e-14

Conductivity appears to be gradually decreasing and it reaches to $1.25*10^{-14}$ mho when the oxide thickness is 19nm

which appears to be the lowest among all the simulated values. (Fig 4) shows the graphical representation of the conductivity of single gate MOSFET which appears to be gradually decreasing as the oxide thickness of the device increases along with drain current. From the results obtained it appears that the conductance of FinFET is much higher than single gate MOSFET which is shown in (Fig 5). According to (Table-3) there is a statistically significant difference between the conductance and drain current of single gate MOSFET and FinFET since the value of p is less than 0.05 (p<0.05). (Table 4) shows that Conductance of FinFET has the highest mean 177.0625 and conductance of single gate MOSFET has the lowest mean 12.32. The drain current of FinFET has a mean of 106.3125 which is the higher value and single gate MOSFET has the lowest mean of 7.815.(Fig 6) shows the comparison of the mean of (+-1 SD) conductance and drain current of FinFET and single gate MOSFET by varying oxide thickness.

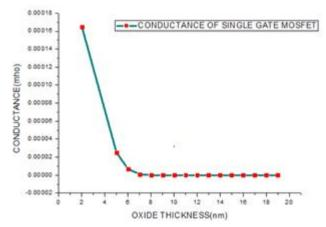


Fig. 4. Graphical representation of the conductivity of single gate MOSFET. Conductance and oxide thickness are found to be inversely proportional to each other.

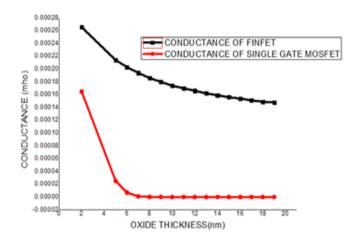


Fig. 5. Comparison of conductance of FinFET and MOSFET. Conductance of FinFET is found to be significantly better than single gate MOSFET.

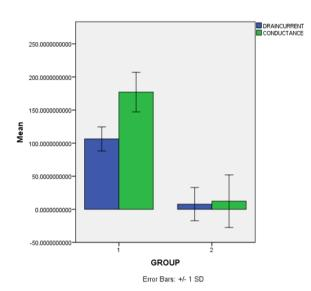


Fig. 6. Bar chart comparing the mean of (+-1 SD) conductance and drain current of FinFET and single gate MOSFET by varying oxide thickness. There is a significant difference between the two groups p<0.05 (Independent Sample T Test). X-AXIS: FinFET and single gate MOSFET. Y-AXIS: Mean conductance and Mean drain current.

Table 3. T-test Comparison of conductance of FinFET and single gate MOSFET by varying the oxide thickness ranging from 2nm to 20nm. There is a Statistically significant difference in conductance of FinFET and single gate MOSFET. Conductance of FinFET has the highest mean (177.063) over single gate MOSFET(12.32). Drain current of FinFET has a mean of 106.3125 which is higher and single gate MOSFET has the lowest mean of 7.815.

GROUP	Ν	Mean	Std. Deviation	Std. Error Mean		
DRAIN CURRENT	FinFET	320	106.313	18.2037	1.0176	
	SG-FET	320	7.81504	25.1783	1.4075	
CONDUCTANCE	FinFET	320	177.06	29.983	1.676	
	SG-FET	320	12.325	39.704	2.219	

 Table 4. The Mean, standard deviation and significance difference of conductivity and drain current for single gate MOSFET and FinFET. There is a significance difference between the two groups since p<0.05 (Independent Sample T Test)</th>

		Levene's test for Equality of variances		t-test for equality of means						
		f	sig	t	df	Sig. (2- tailed)	Mean difference	Std. Error Difference	95% confidence Interval of the Difference	
									lower	upper
Drain current	Equal variances assumed			56.710	638	0.000	98.49745430	1.736847160	95.08682625	101.9080823
	Equal variance not assumed	0.283	0.595	56.710	580.926	0.000	98.49745430	1.736847160	95.08682625	101.9087193
Conductance	Equal variances assumed			59.229	638	0.000	164.7367685	2.781335591	159.2750898	170.1984472
	Equal variance not assumed	0.849	0.357	59.229	593.544	0.000	164.7367685	2.781335591	159.2750898	170.1992248

Discussion

Current and voltage characteristics of FinFET and single gate MOSFET are analysed by varying the oxide thickness of the device. The drain current vs gate voltage characteristics have been simulated for a different oxide thickness of the device ranging from 2nm to 20nm. After analysing the simulation curves, it has been observed that lowering the oxide thickness of the device will result in the increase of the drain current which ultimately increases the conductivity for both single gate MOSFET and FinFET.

The factors that affect the conductance of FinFET and single gate MOSFET in this research work are oxide thickness, source/drain length, channel dimension, substrate thickness and junction depth. The other factors are kept constant and simulations are carried out by varying oxide thickness. As the oxide thickness of FinFET and single gate MOSFET increases the conductivity and drain current decreases (Kuhn 2011), (Kato et al. 2014), (Reddick and Amaratunga 1995). The oxide thickness is modified between 2nm and 20nm for both FinFET and single gate MOSFET.

Ren analysed that, because of the application in CMOS IC circuit fabrication FINFET devices are carefully investigated. Reducing MOSFET size has an extraordinary effect on electrostatic characteristics. The unpredictable variations of the characteristics lead to a dissimilar impact which is basic according to the perspective of design and manufacture. The behaviour of hole mobility in multi-gate devices is obviously of great importance (Ren et al. 2002), (Huang et al., n.d.). Ren work is not similar to the current

research work since it deals with the optimization of conductance of the device.

Our institution is passionate about high quality evidence based research and has excelled in various fields ((Vijayashree Priyadharsini 2019; Ezhilarasan, Apoorva, and Ashok Vardhan 2019; Ramesh et al. 2018; Mathew et al. 2020; Sridharan et al. 2019; Pc, Marimuthu, and Devadoss 2018; Ramadurai et al. 2019). We hope this study adds to this rich legacy.

Due to the limitations such as short channel effects, narrow channel effects, subthreshold conduction and channel length modulation the power passing through the devices is dissipated in the form of current leakage which decreases the conductance and performance of single gate MOSFET. Even though there is current leakage in FinFET, it is minimal when compared to current leakage of single gate MOSFET. Single gate MOSFET has only one gate so control over the channel is less which causes current leakage but FinFET has two fins along with two gates which provides better control over the channel and reduces the current leakage compared to single gate MOSFET. Due to these reasons FinFET is the replacement for single gate MOSFET since it provides better conductivity and performance when provided with the same input voltage.

In future, novel transistors like FinFET can be scaled down even further which can be used to fabricate high performance computing devices with less power consumption. (Park et al. 2006), (Roy, Mukhopadhyay, and Mahmoodi-Meimand 2003).

Conclusion

FINFET gives better conductivity and performance compared to single gate MOSFET when provided with the same gate voltage. Current and voltage characteristics of FINFET and single gate MOSFET were explored through simulations by varying oxide thickness of the device ranging from 2nm to 20nm. The variation in current and voltage characteristics of FINFET and single gate MOSFET were analysed and results of FINFET were compared with single gate MOSFET by keeping gate voltage as constant (0.6v). After analysing the results it is clear that the conductance of both FINFET and single gate MOSFET decreases as oxide thickness increases. To improve the conductivity of FINFET and single gate MOSFET the oxide thickness should be minimum. Even though conductance increases by decreasing oxide thickness, FINFET is preferred over single gate MOSFET due to the presence of current leakage. Hence, FINFET can be the replacement for single gate MOSFET.

Declarations

Conflict of Interests

No conflict of interest in this manuscript.

Author Contribution

Author T. Kiran Kumar Reddy was involved in data collection, data analysis, manuscript writing. Author Dr. A. Deepak was involved in conceptualization, guidance and critical review of manuscript.

Acknowledgement

All the simulations used in this research paper were carried out in NanoHub and the data was processed in the tool and graphs were generated. The authors would like to express their gratitude towards Saveetha School of Engineering, Saveetha Institute of Medical and Technical Sciences (Formerly Known as Saveetha University) for providing the necessary infrastructure to carry out this work successfully.

Funding

We thank the following organizations for providing financial support that enabled us to complete the study.

- 1. Manac Infotech Pvt. Ltd.
- 2. Saveetha university.
- 3. Saveetha Institute of Medical and Technical Sciences.
- 4. Saveetha School of Engineering.

References

- Chaudhuri, Sourindra, Prateek Mishra, and Niraj K. Jha. 2012. "Accurate Leakage Estimation for FinFET Standard Cells Using the Response Surface Methodology." 2012 25th International Conference on VLSI Design. https://doi.org/10.1109/vlsid.2012.77.
- Ezhilarasan, Devaraj, Velluru S. Apoorva, and Nandhigam Ashok Vardhan. 2019. "Syzygium Cumini Extract Induced Reactive Oxygen Species-Mediated Apoptosis in Human Oral Squamous Carcinoma Cells." Journal of Oral Pathology & Medicine: Official Publication of the International Association of Oral Pathologists and the American Academy of Oral Pathology 48 (2): 115-21.
- Frank, Frank, Laux, and Fischetti. 1992. "Monte Carlo Simulation of a 30 Nm Dual-Gate MOSFET: How Short Can Si Go?" International Technical Digest on Electron Devices Meeting. https://doi.org/10.1109/iedm.1992.307422.
- Fried, D. M., E. J. Nowak, J. Kedzierski, J. S. Duster, and K. T. Komegay. n.d. "A Fin-Type Independent-Double-Gate NFET." 61st Device Research Conference. Conference Digest (Cat. No.03TH8663). https://doi.org/10.1109/drc.2003.1226864.
- Gheena, S., and D. Ezhilarasan. 2019. "Syringic Acid Triggers Reactive Oxygen Species-Mediated Cytotoxicity in HepG2 Cells." Human & Experimental Toxicology 38 (6): 694-702.
- Huang, Xuejue, Wen-Chin Lee, Charles Kuo, D. Hisamoto, Leland Chang, J. Kedzierski, E. Anderson, et al. n.d. "Sub 50-Nm FinFET: PMOS." International Electron Devices Meeting 1999. Technical Digest (Cat. No.99CH36318). https://doi.org/10.1109/iedm.1999.823848.
- Hu, Chenming, J. Bokor, Tsu-Jae King, E. Anderson, C. Kuo, K. Asano, H. Takeuchi, J. Kedzierski, Wen-Chin Lee, and D. Hisamoto. 2000. "FinFET-a Self-Aligned Double-Gate MOSFET Scalable to 20 Nm." *IEEE Transactions on Electron Devices*. https://doi.org/10.1109/16.887014.
- Jose, Jerry, Ajitha, and Haripriya Subbaiyan. 2020. "Different Treatment Modalities Followed by Dental Practitioners for Ellis Class 2 Fracture - A Questionnaire-Based Survey." The Open Dentistry Journal 14 (1): 59-65.

- Kato, Junki, Shigeyoshi Watanabe, Hiroshi Ninomiya, Manabu Kobayashi, and Yasuyuki Miura. 2014. "Circuit Design of 2-Input Reconfigurable Dynamic Logic Based on Double Gate MOSFETs with Whole Set of 16 Functions." *Contemporary Engineering Sciences*. https://doi.org/10.12988/ces.2014.31061.
- Kavalieros, J., B. Doyle, S. Datta, G. Dewey, M. Doczy, B. Jin, D. Lionberger, et al. n.d. "Tri-Gate Transistor Architecture with High-K Gate Dielectrics, Metal Gates and Strain Engineering." 2006 Symposium on VLSI Technology, 2006. Digest of Technical Papers. https://doi.org/10.1109/vlsit.2006.1705211.
- Ke, Yang, Mohammed Saleh Al Aboody, Wael Alturaiki, Suliman A. Alsagaby, Faiz Abdulaziz Alfaiz, Vishnu Priya Veeraraghavan, and Suresh Mickymaray. 2019. "Photosynthesized Gold Nanoparticles from Catharanthus Roseus Induces Caspase-Mediated Apoptosis in Cervical Cancer Cells (HeLa)." Artificial Cells, Nanomedicine, and Biotechnology 47 (1): 1938-46.
- Krishnaswamy, Haribabu, Sivaprakash Muthukrishnan, Sathish Thanikodi, Godwin Arockiaraj Antony, and Vijayan Venkatraman. 2020. "Investigation of Air Conditioning Temperature Variation by Modifying the Structure of Passenger Car Using Computational Fluid Dynamics." Thermal Science 24 (1 Part B): 495-98.
- Kuhn, Kelin J. 2011. "CMOS Scaling for the 22nm Node and beyond: Device Physics and Technology." Proceedings of 2011 International Symposium on VLSI Technology, Systems and Applications. https://doi.org/10.1109/vtsa.2011.5872206.
- Leonelli, D., A. Vandooren, R. Rooyackers, S. De Gendt, M. M. Heyns, and G. Groeseneken. 2011. "Drive Current Enhancement in P-Tunnel FETs by Optimization of the Process Conditions." *Solid-State Electronics*. https://doi.org/10.1016/j.sse.2011.06.030.
- Lindert, N., Yang-Kyu Choi, Leland Chang, E. Anderson, Wenchin Lee, Tsu-Jae King, J. Bokor, and Chenming Hu. n.d. "Quasi-Planar NMOS FinFETs with Sub-100 Nm Gate Lengths." *Device Research Conference. Conference Digest (Cat. No.01TH8561).* https://doi.org/10.1109/drc.2001.937858.
- Malli Sureshbabu, Nivedhitha, Kathiravan Selvarasu, Jayanth Kumar V, Mahalakshmi Nandakumar, and Deepak Selvam. 2019. "Concentrated Growth Factors as an Ingenious Biomaterial in Regeneration of Bony Defects after Periapical Surgery: A Report of Two Cases." *Case Reports in Dentistry* 2019 (January): 7046203.
- Masahara, M., Y. Liu, K. Sakamoto, K. Endo, T. Matsukawa, K. Ishii, T. Sekigawa, et al. 2005. "Demonstration, Analysis, and Device Design Considerations for Independent DG MOSFETs." *IEEE Transactions on Electron Devices*.
 - https://doi.org/10.1109/ted.2005.855063.
- Mathew, M. G., S. R. Samuel, A. J. Soni, and K. B. Roopa. 2020. "Evaluation of Adhesion of Streptococcus Mutans, Plaque Accumulation on Zirconia and Stainless Steel Crowns, and Surrounding Gingival Inflammation in Primary" Clinical Oral Investigations. https://link.springer.com/article/10.1007/s00784-020-03204-9.
- Mehta, Meenu, Deeksha, Devesh Tewari, Gaurav Gupta, Rajendra Awasthi, Harjeet Singh, Parijat Pandey, et al. 2019. "Oligonucleotide Therapy: An Emerging

Focus Area for Drug Delivery in Chronic Inflammatory Respiratory Diseases." *Chemico-Biological Interactions* 308 (August): 206-15.

- Meindl, J. D. 1995. "Low Power Microelectronics: Retrospect and Prospect." *Proceedings of the IEEE*. https://doi.org/10.1109/5.371970.
- Mishra, Prateek, and Niraj K. Jha. 2010. "Low-Power FinFET Circuit Synthesis Using Surface Orientation Optimization." 2010 Design, Automation & Test in Europe Conference & Exhibition (DATE 2010). https://doi.org/10.1109/date.2010.5457187.
- Muthukrishnan, Sivaprakash, Haribabu Krishnaswamy, Sathish Thanikodi, Dinesh Sundaresan, and Vijayan Venkatraman. 2020. "Support Vector Machine for Modelling and Simulation of Heat Exchangers." *Thermal Science* 24 (1 Part B): 499-503.
- Park, Tai-Su, Hye Jin Cho, Jeong Dong Choe, Sang Yeon Han, Donggun Park, Kinam Kim, E. Yoon, and Jong-Ho Lee. 2006. "Characteristics of the Full CMOS SRAM Cell Using Body-Tied TG MOSFETs (bulk FinFETs)." IEEE Transactions on Electron Devices. https://doi.org/10.1109/ted.2005.864392.
- Patcharasardtra, Nuttapong, and Weera Pengchan. 2016. "Electrical Characteristics of Different Gate Geometry of FinFET." *Key Engineering Materials*. https://doi.org/10.4028/www.scientific.net/kem.70 5.174.
- Pc, J., T. Marimuthu, and P. Devadoss. 2018. "Prevalence and Measurement of Anterior Loop of the Mandibular Canal Using CBCT: A Cross Sectional Study." *Clinical Implant Dentistry and Related Research*. https://europepmc.org/article/med/29624863.
- Ramadurai, Neeraja, Deepa Gurunathan, A. Victor Samuel, Emg Subramanian, and Steven J. L. Rodrigues. 2019.
 "Effectiveness of 2% Articaine as an Anesthetic Agent in Children: Randomized Controlled Trial." *Clinical Oral Investigations* 23 (9): 3543-50.
- Ramesh, Asha, Sheeja Varghese, Nadathur D. Jayakumar, and Sankari Malaiappan. 2018. "Comparative Estimation of Sulfiredoxin Levels between Chronic Periodontitis and Healthy Patients - A Case-Control Study." Journal of Periodontology 89 (10): 1241-48.
- Reddick, William M., and Gehan A. J. Amaratunga. 1995. "Silicon Surface Tunnel Transistor." *Applied Physics Letters*. https://doi.org/10.1063/1.114547.
- Ren, Z., S. Hegde, B. Doris, P. Oldiges, T. Kanarsky, O. Dokumaci, R. Roy, M. Leong, E. C. Jones, and H-S P. Wong. 2002. "An Experimental Study on Transport Issues and Electrostatics of Ultrathin Body SOI pMOSFETs." *IEEE Electron Device Letters*. https://doi.org/10.1109/led.2002.803757.
- Roy, K., S. Mukhopadhyay, and H. Mahmoodi-Meimand. 2003. "Leakage Current Mechanisms and Leakage Reduction Techniques in Deep-Submicrometer CMOS Circuits." *Proceedings of the IEEE*. https://doi.org/10.1109/jproc.2002.808156.
- Rudenko, T., N. Collaert, S. De Gendt, V. Kilchytska, M. Jurczak, and D. Flandre. 2005. "Effective Mobility in FinFET Structures with HfO2 and SiON Gate Dielectrics and TaN Gate Electrode." *Microelectronic Engineering*. https://doi.org/10.1016/j.mee.2005.04.026.

- Saha, Rajesh, Rupam Goswami, Brinda Bhowmick, and Srimanta Baishya. 2020. "Dependence of RF/Analog and Linearity Figure of Merits on Temperature in Ferroelectric FinFET: A Simulation Study." *IEEE Transactions on Ultrasonics, Ferroelectrics, and Frequency Control* 67 (11): 2433-39.
- Samuel, Melvin S., Jayanta Bhattacharya, Sankalp Raj, Needhidasan Santhanam, Hemant Singh, and N. D. Pradeep Singh. 2019. "Efficient Removal of Chromium(VI) from Aqueous Solution Using Chitosan Grafted Graphene Oxide (CS-GO) Nanocomposite." International Journal of Biological Macromolecules 121 (January): 285-92.
- Samuel, Srinivasan Raj, Shashidhar Acharya, and Jeevika Chandrasekar Rao. 2020. "School Interventions-Based Prevention of Early-Childhood Caries among 3-5-Year-Old Children from Very Low Socioeconomic Status: Two-Year Randomized Trial." Journal of Public Health Dentistry 80 (1): 51-60.
- Sathish, T., and S. Karthick. 2020. "Wear Behaviour Analysis on Aluminium Alloy 7050 with Reinforced SiC through Taguchi Approach." Journal of Japan Research Institute for Advanced Copper-Base Materials and Technologies 9 (3): 3481-87.
- Sharma, Parvarish, Meenu Mehta, Daljeet Singh Dhanjal, Simran Kaur, Gaurav Gupta, Harjeet Singh, Lakshmi Thangavelu, et al. 2019. "Emerging Trends in the Novel Drug Delivery Approaches for the Treatment of Lung Cancer." Chemico-Biological Interactions 309 (August): 108720.
- Sridharan, Gokul, Pratibha Ramani, Sangeeta Patankar, and Rajagopalan Vijayaraghavan. 2019. "Evaluation of Salivary Metabolomics in Oral Leukoplakia and Oral Squamous Cell Carcinoma." Journal of Oral Pathology & Medicine: Official Publication of the International Association of Oral Pathologists and the American Academy of Oral Pathology 48 (4): 299-306.
- Taur, Y. 2001. "Analytic Solutions of Charge and Capacitance in Symmetric and Asymmetric Double-Gate MOSFETs." *IEEE Transactions on Electron Devices*. https://doi.org/10.1109/16.974719.
- Varghese, Sheeja Saji, Asha Ramesh, and Deepak Nallaswamy Veeraiyan. 2019. "Blended Module-Based Teaching in Biostatistics and Research Methodology: A Retrospective Study with Postgraduate Dental Students." Journal of Dental Education 83 (4): 445-50.
- Venu, Harish, V. Dhana Raju, and Lingesan Subramani. 2019. "Combined Effect of Influence of Nano Additives, Combustion Chamber Geometry and Injection Timing in a DI Diesel Engine Fuelled with Ternary (diesel-Biodiesel-Ethanol) Blends." Energy 174 (May): 386-406.
- Venu, Harish, Lingesan Subramani, and V. Dhana Raju. 2019. "Emission Reduction in a DI Diesel Engine Using Exhaust Gas Recirculation (EGR) of Palm Biodiesel Blended with TiO2 Nano Additives." *Renewable Energy* 140 (September): 245-63.
- Vignesh, R., Ditto Sharmin, C. Vishnu Rekha, Sankar Annamalai, and Parisa Norouzi Baghkomeh. 2019. "Management of Complicated Crown-Root Fracture by Extra-Oral Fragment Reattachment and Intentional Reimplantation with 2 Years Review." Contemporary Clinical Dentistry 10 (2): 397-401.

- Vijayakumar Jain, S., M. R. Muthusekhar, M. F. Baig, P. Senthilnathan, S. Loganathan, P. U. Abdul Wahab, M. Madhulakshmi, and Yogaen Vohra. 2019. "Evaluation of Three-Dimensional Changes in Pharyngeal Airway Following Isolated Lefort One Osteotomy for the Correction of Vertical Maxillary Excess: A Prospective Study." Journal of Maxillofacial and Oral Surgery 18 (1): 139-46.
- Vijayashree Priyadharsini, Jayaseelan. 2019. "In Silico Validation of the Non-Antibiotic Drugs Acetaminophen and Ibuprofen as Antibacterial Agents against Red Complex Pathogens." *Journal of Periodontology* 90 (12): 1441-48.
- Yu, Bin, Leland Chang, S. Ahmed, Haihong Wang, S. Bell, Chih-Yuh Yang, C. Tabery, et al. n.d. "FinFET Scaling to 10 Nm Gate Length." Digest. International Electron Devices Meeting. https://doi.org/10.1109/iedm.2002.1175825.